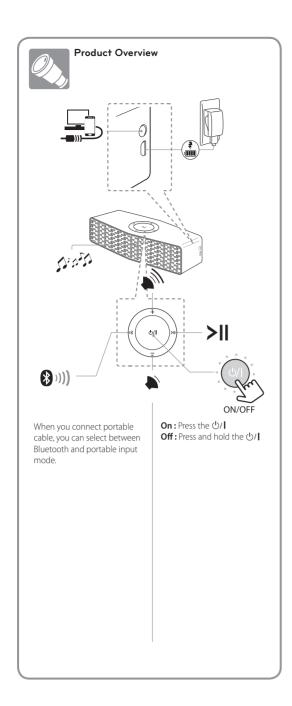
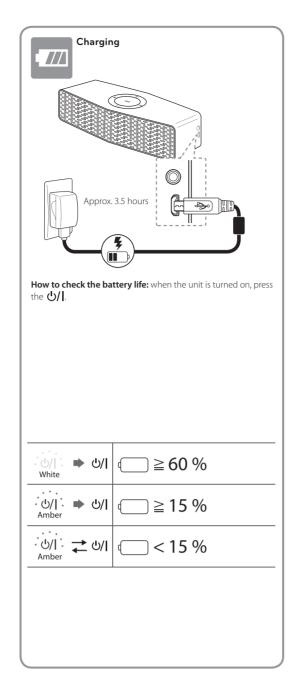


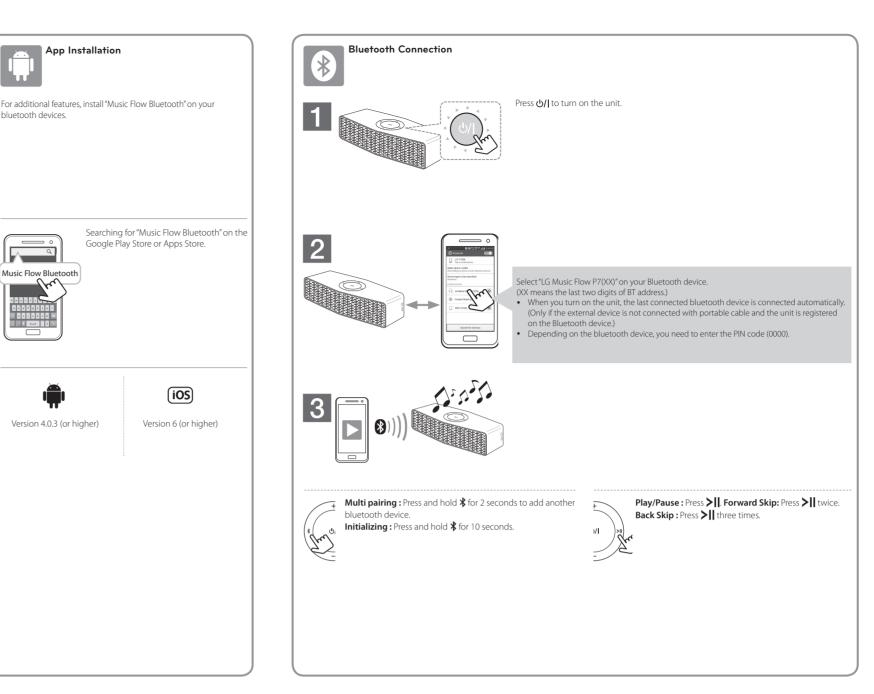


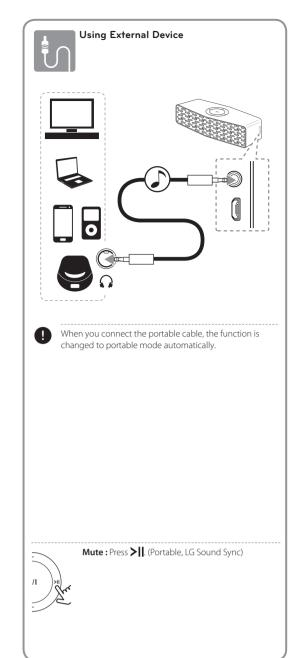


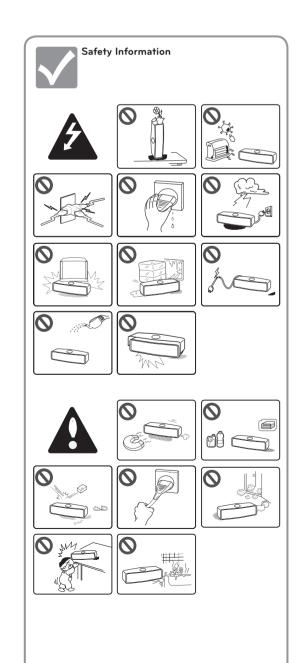
Printed in China http://www.lg.com







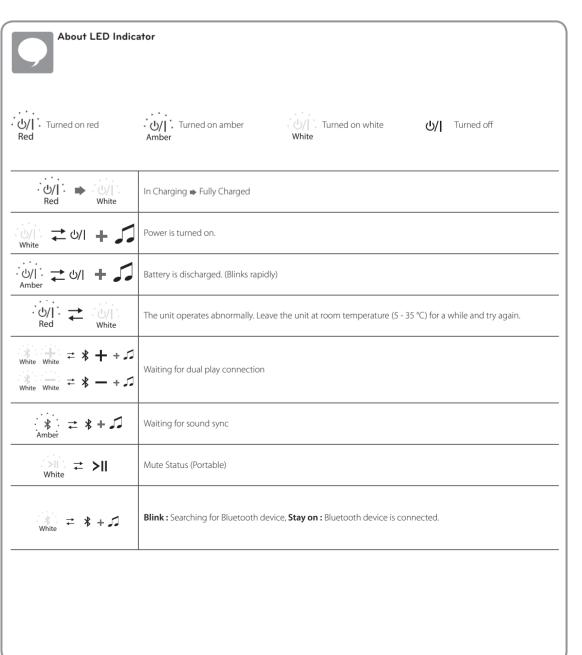












2015-02-11 1:52:21 NP7550-B0.DUSALLK_SIM_MFL68880411.indd 1

App Installation

bluetooth devices.

Music Flow Blueto

Version 4.0.3 (or higher)

Resetting



Notice for using this Unit

You can connect this unit with up to 3 bluetooth device simultaneously same

• The multi pairing connection is only supported on Android or iOS devices. (Multi pairing connection may not be supported depending on the connected device specifications.) Removable/detachable bluetooth device (Ex : Dongle etc..) does not supported

case that the unit freezes due to malfunction, remove the

bber sleeve and press the reset hole using an object like a

pin. Then the unit is turned off completely

- Even if this unit connected up to 3 bluetooth devices, you can play and control
- music by using only one of the connected devices.

If you use a bluetooth device using dongle, you cannot use Dual Play. In portable input mode, you cannot use Dual Play.

- When you enjoy Dual Play, the multi pairing connection is not supported.
- When you enjoy Dual Play, the function cannot be changed. • When Dual Play connection is on processing, you cannot search the units on
- other bluetooth devices.

(f A speaker : $\r A$, $\r H$ / f B speaker : $\r A$, $\r H$) again. When you enjoy Dual Play, you can adjust the volume of both (A) and (B) speakers at the same time.

- When connecting Dual Play, bluetooth devices connected to **B** speaker are disconnected and those connected to $oldsymbol{A}$ speaker are disconnected except for
- Using Dual play is limited to only these units and is unavailable on other Music
- To change the bluetooth device in Dual Play mode, press and hold 🔻 for 2 seconds to disconnect current bluetooth device and connect the desired bluetooth device.
- In Dual Play mode, you can connect only the A speaker with the bluetooth
- Dual Play is only supported on Android or iOS devices.

LG Sound Sync

- When the connections failed, make sure of the conditions of this unit and your TV: power, function and etc.
- If you turn off and on the TV, you must set LG Sound Sync connection again.
- This unit recognizes input signals such as Bluetooth and LG Sound Sync and

Notice for Auto Power Off

ne last connected device.

When the unit is in BT/LG Sound Sync mode without music playback for 20 minutes or in portable input mode without button operation for 6 hours, this unit is turned off

How to disconnect the wireless network connection or the wireless device.

Specification Power Supply: - 5 V === 2.0 A (AC Adapter)

Power consumption:

Model: WB-10A05FU

Manufacturer: Yang Ming Industrial Input: AC 100 - 240 V, 50/60 Hz Output: 5 V === 2.0 A

Dimensions (W x H x D): Approx.

184 mm x 55 mm x 63 mm (7.2" x 2.2" x 2.5") Net Weight: Approx. 0.7 kg (1.56 lb)

Operating Temperature: 5 °C to 35 °C (41 °F to 95 °F)

Operating Humidity: 5 % to 60 % **External Connector:**

Micro USB port for charging battery

Communication: Bluetooth

10 W + 10 W (4 Ω at 1 kHz)

THD: 10%

Speaker: Type : Built-in

- Impedance Rate : 4 Ω
- Rated Input Power: 10 W Max. Input Power: 20 W

Battery capacity: 2600 mAh

- Operating time is approx. 8 hours. (Based on 30% volume, 1kHz signal, 400 mV portable input and fully charged status) It may vary depending on the battery status and operational conditions
- Design and specifications are subject to change without notice.

Troubleshooting

 The battery is discharged. Recharge the battery. Connect the unit to the power supply with the AC adapter.

No sound or sound distortion • The unit or your smart device's volume is set to minimum. Check and adjust the

- volume of the unit or bluetooth device's volume. When you use an external device at high volume, the sound quality may be
- deteriorated. Lower the volume of the devices.

• If you use the unit for purposes other than listening to music, the sound quality may

- Bluetooth pairing does not work well. Switch bluetooth off and on again on your bluetooth device, then try pairing again
- Be sure your bluetooth device is on.
 Remove the obstacle in the path of the bluetooth device and the unit.
- Depending on the type of the bluetooth device or surrounding environment, your device may not be paired with the unit.
- While using Bluetooth, you may not be able to activate Music Flow Bluetooth Bluetooth app properly.
- disconnect the Bluetooth connection first. Then you can control your unit through Music Flow Bluetooth app.
- Depending on the Bluetooth device, Music Flow Bluetooth app may work
- restrictively not work. The connection you've made may be disconnected if you select other application or change the setting of the connected device via Music Flow Bluetooth app. In such case, please check the connection status

The unit does not operate normally.

- Previous setting may not be saved when the unit's power is shut off.
- In case of malfunction, U/I LED indicator is lit in red and white alternately. Please use the unit in proper place where the temperature or humidity is not so high or low. If this problem is unsolved, contact LG Electronics customer care center
- In case of overload, all LED indicators stay white. Please turn the power off and then on again.

Safety Information



CAUTION: TO REDUCE THE RISK OF ELECTRIC SHOCK DO NOT REMOVE COVER (OR BACK) NO USER-SERVICEABLE PARTS INSIDE REFER SERVICING TO QUALIFIED



SERVICE PERSONNEL. This lightning flash with arrowhead symbol within an equilateral triangle is intended to alert the user to the presence of uninsulated dangerous voltage within the product's enclosure hat may be of sufficient magnitude to constitute a risk of electric



The exclamation point within an equilateral triangle is intended to alert the user to the presence of important operating and maintenance (servicing) instructions in the literature accompanying the product.

- To prevent fire or electric shock hazard, do not expose this product to rain or
- Do not install this equipment in a confined space such as a book case or similar
- This unit contains magnets which can be harmful to some kind of object (Ex: Magnetic card, Pacemaker etc...).
- This product contains chemicals known to the State of California to cause cancer and birth defects or other reproductive harm. Wash hands after

handling.

CAUTION:

Do not block any ventilation openings. Install in accordance with the

- Slots and openings in the cabinet are provided for ventilation and to ensure reliable operation of the product and to protect it from over heating. The openings shall be never be blocked by placing the product on a bed, sofa, rug or other similar surface. This product shall not be placed in a built-in installation such as a bookcase or rack unless proper ventilation is provided or the manufacturer's instruction has been adhered to.
- The apparatus should not be exposed to water (dripping or splashing) and no
- objects filled with liquids, such as vases, should be placed on the apparatus No naked flame sources, such as lighted candles, should be placed on the
- Internal lithium battery in the unit should not be replaced by user because of danger of explosion if battery is incorrectly replaced, and must be replaced with the same type battery by expert.
- Only use the AC adapter supplied with this device. Do not use a power supply from another device or another manufacturer. Using any other power cable or power supply may cause damage to the device and void your warranty. If you do not use supplied adapter, charging is unavailable or charging time may differ.
- To avoid fire or electric shock, do not open the unit. Contact to qualified personnel
- Do not leave the unit in a place near the heating appliances or subject to direct
- sunlight, moisture, or mechanical shock.

 To clean the unit, use a soft, dry cloth. If the surfaces are extremely dirty, use a soft cloth lightly moistened with a mild detergent solution. Do not use strong solvents such as alcohol, benzine, or thinner, as these might damage the surface of the unit.
- Do not use volatile liquids such as insecticide spray near the unit. Wiping with
- contact with the unit for a long period of time. Do not place the unit over the vehicle's air bag. When the air bag deploys, it may
- result in injury. Before using in the car, fix the unit.
- Do not use the handsfree function during driving a cal Do not leave the unit on an unstable place such as high shelves. It may fall down because of the vibration of the sound.
- Do not use high voltage products around this product. (ex. Electrical swatter) This product may malfunction due to electrical shock.

CAUTION when using this product in environments of low humidity

It is recommended to use this product after touching any metal object which

CAUTION concerning the Power Cord

Most appliances recommend they be placed upon a dedicated circuit; That is, a single outlet circuit which powers only that appliance and has no additional outlets or branch circuits. Check the specification page of this owner's manual to be outlets, extension cords, fraved power cords, or damaged or cracked wire insulation are dangerous. Any of these conditions could result in electric shock or fire. Periodically examine the cord of your appliance, and if its appearance indicates damage or deterioration, unplug it, discontinue use of the appliance, and have the cord replaced with an exact replacement part by an authorized service center. Protect the power corc from physical or mechanical abuse, such as being twisted, kinked, pinched, closed in a door, or walked upon. Pay particular attention to plugs, wall outlets, and the point where the cord exits the appliance. To disconnect power from the mains, pull out the mains cord plug. When installing the product, ensure that the plug is easily accessible.

Safety way to remove the battery or the battery from the equipment: Remove The old battery or battery pack, follow the steps in reverse order than the assembly.

To prevent contamination of the environment and bring on possible threat to human and animal health, the old battery or the battery put it in the appropriate container at designated collection points. Do not dispose of batteries or battery together with other waste. It is recommended that you use local, free reimbursement systems batteries and accumulators. The battery shall not be exposed to excessive heat such as sunshine, fire

NOTICE: For safety making information including product identification and supply ratings, please refer to the main label on the bottom of the apparatus.

IMPORTANT SAFETY INSTRUCTIONS

- Read these instructions
- Heed all warnings.
- Follow all instructions. Do not use this apparatus near water.
- Clean only with dry cloth. Do not block any ventilation openings. Install in accordance with the
- manufacturer's instructions.
- Bo not install near any heat sources such as radiators, heat registers, stoves, or other apparatus (including amplifiers) that produce heat.

 Do not defeat the safety purpose of the polarized or grounding-type plug. A polarized plug has two blades with one wider than the other. A grounding type plug has two blades and a third grounding prong. The wide blade or the third prong are provided for your safety. If the provided plug does not fit into your outlet, consult an electrician for replacement of the obsolete outlet.
- 10. Protect the power cord from being walked on or pinched particularly at plugs convenience receptacles, and the point where they exit from the apparatus.
- 11. Only use attachments/accessories specified by the manufacture
- 12. Use only with the cart, stand, tripod, bracket, or table specified by the manufacturer, or sold with the appa When a cart is used, use caution when moving
- 13. Unplug this apparatus during lightning storms or whe ed for long periods of time.
- 14. Refer all servicing to qualified service personnel. Servicin is required when the apparatus has been damaged in any way, such as power-supply cord or plug is damaged, liquid has been spilled o objects have fallen into the apparatus, the apparatus has been exposed to rain or moisture, does not operate normally, or has been dropped.

FCC Compliance Statement

his device complies with part 15 of the FCC rules. Operation is subject to the

(1) This device may not cause harmful interference, and (2) This device must accept any interference received, including interference that

may cause undesired operation. **NOTE:** This equipment has been tested and found to comply with the limits for a Class B digital device, pursuant to Part 15 of the FCC Rules. These limits are designed to provide reasonable protection against harmful interference in a residential installation. This equipment generates, uses, and can radiate radio frequency energy and, if not installed and used in accordance with the instructions, may cause harmful interference to radio communications. However, there is no arantee that interference will not occur in a particular installation.

If this equipment does cause harmful interference to radio or television reception which can be determined by turning the equipment off and on, the user is encouraged to try to correct the interference by one or more of the following

- Reorient or relocate the receiving antenna. Increase the separation between the equipment and receiver.
- Connect the equipment into an outlet on a circuit different from that to which
- the receiver is connected. Consult the dealer or an experienced radio/TV technician for help. CAUTION: Any changes or modifications not expressly approved by the party responsible for compliance could void the user's authority to operate this

FCC WARNING: This equipment may generate or use radio frequency energy. Changes or modifications to this equipment may cause harmful interference unless the modifications are expressly approved in the instruction manual. The user could lose the authority to operate this equipment if an unauthorized change or

radiation exposure limits set forth for an uncontrolled environment. This equipment should be installed and operated with minimum distance 20 cm between the radiator and your body. End users must follow the specific operating instructions for satisfying RF exposure compliance. This transmitter must not be co-located or operating in conjunction with any other antenna or transmitter.

FCC RF Radiation Exposure Statement : This equipment complies with FCC

CAUTION: Regulations of the FCC and FAA prohibit airborne operation of radioguency wireless devices because their signals could interfere with critical aircraft

Responsible Party: s USA, Inc.1000 Sylvan Avenue

Englewood Cliffs, NJ 07632 TEL.: +1-800-243-0000

LG Customer Information Center

Register your product Online!

www.lg.com

1-800-243-0000 USA, Consumer 1-888-865-3026 USA, Commercial

NP7550-B0.DUSALLK_SIM_MFL68880411.indd 2 2015-02-11 1:52:22